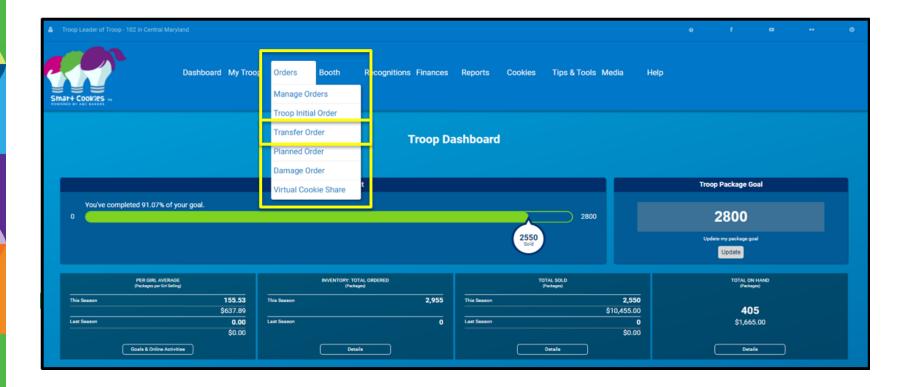


# Creating a Troop to Girl Transfer Order

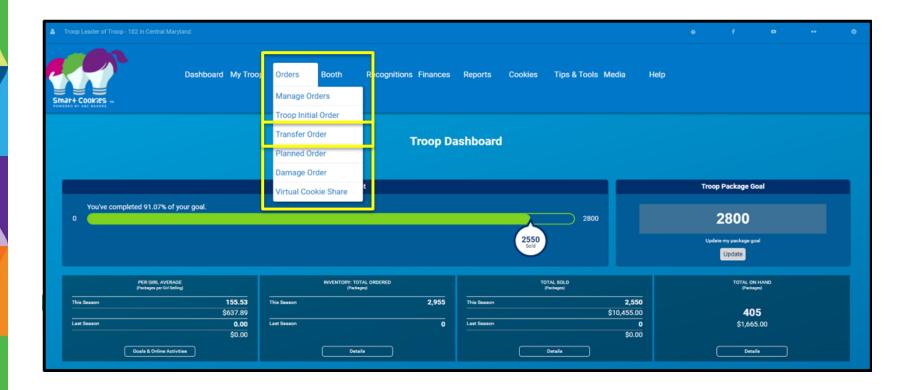


#### Log onto www.abcsmartcookies.com and go to Orders tab

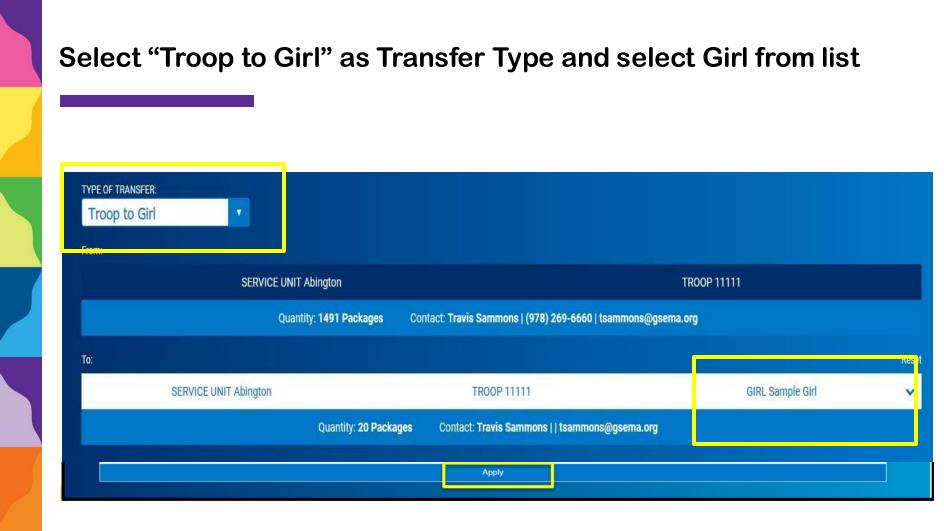




# Hover over Orders tab, click on Transfer Order









# **Enter Transfer in Package Quantities**

Transfer Order				
TYPE OF TRANSFER Troop to Girl	•			
From:	SERVICE	UNIT 654	TROOP 102	
		Quantity: 2955 Packages Contact: Chris McDaniel     centralmaryland.troop@outlook.com		
Τα.	SERVICE UNIT 654	TROOP 102	GIRL Shannon Gonzalez	Reset
		Quantity: 500 Packages Contact: Catherine Smith   (804) 614-9999   ccas1371@gmail.com		
Clear Order			PACKAGES	BOOTHS
	Thanks-A-Lot	\$40.00	5	5
	S'morea	\$40.00	5	5
•	Lemonadea	\$40.00	5	5
	Shortbread	\$40.00	5	5
	Thin Mints	\$40.00	5	5
	Peanut Butter Patties	\$40.00	5	5
	Caramel deLites	\$40.00	5	5
	Peanut Butter Sandwich	\$40.00	5	5
	Oluten Free Trios	\$50.00	5	5
	Totals	\$370.00	45	45
		Order Notes "Packages" are for shannon's boor to Door sales. The "Booth Packages" are for her Booth event this saturday		
		Save		

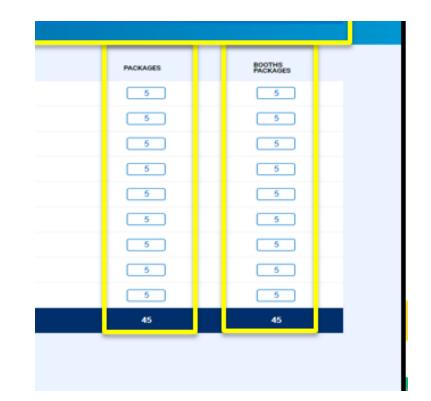


### **Choose correct column to enter transfer**

**Packages column** = Cookies transferred in Packages column will move cookies from troop inventory to girl and assign financial responsibility to the girl.

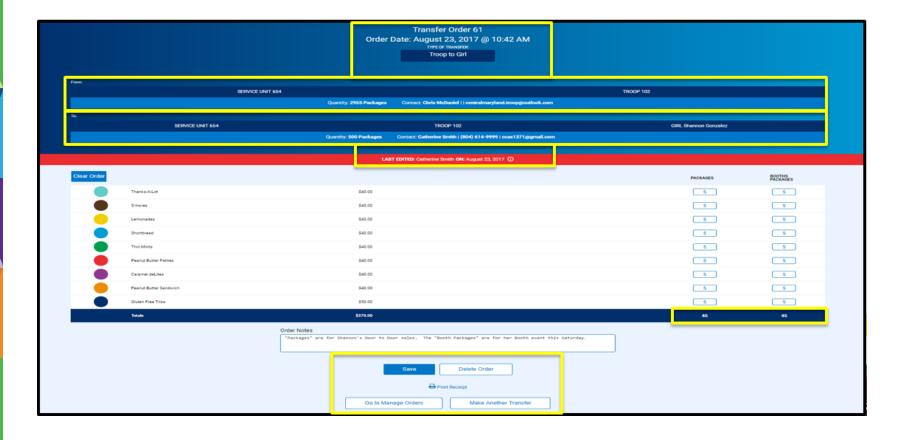
**Booth Packages column** = Cookies transferred in Booth Packages will **not** assign financial responsibility to the girl. Cookies are transferred from troop to girl, but assumes that money was already collected by troop at a booth.

Note: we strongly recommend that booth cookies be transferred using the Smart Booth Divider tool located under Booths>My Reservations.





# **Confirmation of Transfer Order**







# Congratulations! You are now ready to create transfers!